# ChinaAMC NASDAQ 100 ETF (Stock Code: 3086/9086)

#### **Fund Factsheet**





As of 30 Dec 2022

37/F, Bank of China Tower, 1 Garden Road, Hong Kong

- vestment involves risks, including the loss of principle. Past performance is not indicative of future results. Before investing in the ChinaAMC NASDAQ 100 ETF (the "Fund"), investor should refer to the Fund's prospectus for details, including the k factors. You should not make investment decision based on the information on this material alone. Please note:

  The Fund aims to provide investment results that, before fees and expenses, closely correspond to the performance of the NASDAQ-100 Index. The Fund concentrates its investment in securities listed on the NASDAQ Stock Market and is subject to concentration risks as a result of tracking the performance of markets in a single country (the US) and securities listed on a single exchange (the NASDAQ Stock Market). It is likely to be more volatile than a broad-based fund as it is more susceptible to fluctuations in value resulting from adverse conditions in the US. The value of securities listed on a single exchange (the NASDAQ Stock Market). It is likely to be more volatile than a broad-based fund as it is more susceptible to fluctuations in value resulting from adverse conditions in the US. The value of securities listed on a single exchange on days when investors will not be able to purchase or sell units of the Fund as the NASDAQ Stock Market). It is likely to be more volatile than a broad-based fund as it is more susceptible to fluctuations in value resulting from adverse conditions in the US. The value of securities listed on a single exchange of days when investors will not be able to purchase or sell units of the Fund as the NASDAQ Stock Market). It is likely to be more volatile than a broad-based fund as it is more susceptible to fluctuations in value resulting from adverse conditions in the US. The value of securities listed on a single exchange of days when investors will not be able to purchase or sell units of the Fund as the NASDAQ Stock Market). It is likely to be more volatile than a broad-based fund as it is more value and the NASDAQ Stock Market

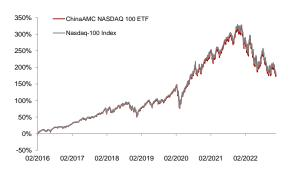
#### **▲ Investment Objective**

ChinaAMC NASDAQ 100 ETF aims to provide investment results that, before fees and expenses, closely correspond to the performance of the NASDAQ-100 Index.

# ▲ Fund Information<sup>2</sup>

China Asset Management (Hong Kong) Limited Mackenzie Financial Corporation - Canada (external delegation) Investment Delegate Trustee State Street Trust (HK) Limited Total Expense Ratio 3 0.30% p.a. **Base Currency** Nasdaq-100 Index XNDXNHKD Index Bloomberg Index Ticker **Total Net Asset** HKD 585.44 million NAV ner Unit 4 HKD 22.176 Distribution Frequency 7 Semi-annually **Exchange Listing** The Stock Exchange of Hong Kong Limited - Main Board ETF Website https://www.chinaamc.com.hk/product/chinaamc-nasdaq-100-etf-3086-hk-9086-hk/

# ▲ Fund Performance<sup>1</sup>



#### **Secondary Market Trading Information**

	HKD Counter	USD Counter
Commencement of Dealing	18-Feb-2016	11-Mar-2019
Stock Code	3086	9086
Trading Currency	HKD	USD
Trading Board Lot Size	200 Units	200 Units
Bloomberg Fund Ticker	3086 HK Equity	9086 HK Equity
ISIN Code	HK0000280989	HK0000478740
SEDOL	BYSY2W7	BJFBHJ8

#### **Fund Characteristics**

Number of Securities	105
Index Market Cap (US \$B)	12,689
Portfolio Yield (%) <sup>6</sup>	1.43

#### Latest Fund Distribution<sup>7</sup>

Record Date	Distribution (HKD)
07-Oct-2022	0.04
06-Apr-2022	0.02
05-Oct-2021	0.02

#### ▲ Cumulative Return<sup>1</sup>

	1 Month	6 Month	1-Year	3-Year	5-Year	Since Inception
ChinaAMC NASDAQ 100 ETF	-9.00%	-5.23%	-32.63%	+26.35%	+73.58%	+179.86%
Nasdaq-100 Index	-9.03%	-5.11%	-32.49%	+27.62%	+76.29%	+185.92% 5

#### ▲ Yearly Return<sup>1</sup>

	2017	2018	2019	2020	2021	2022YTD
ChinaAMC NASDAQ 100 ETF	+33.23%	-0.33%	+37.83%	+47.17%	+27.44%	-32.63%
Nasdaq-100 Index	+33.62%	-0.14%	+38.32%	+47.76%	+27.94%	-32.49%

<sup>&</sup>lt;sup>1</sup> Past performance information is not indicative of future performance. Investors may not get back the full amount invested. The computation basis of the performance is based on NAV-To-NAV, with dividend reinvested. Performance analytics here refer to HKD counter unit. Since 28 May 2021, the Manager of the Fund changed from BMO Global Asset Management (Asia) Limited to China Asset Management (Hong Kong) Limited and the investment management function of the Fund has been delegated to Mackenzie Financial Corporation. The performance of the Fund prior to 28 May 2021 was achieved under circumstances that no longer apply.

Please refer to the Fund's prospectus for further details (including fees).

<sup>&</sup>lt;sup>3</sup> Total expense ratio is based on expenses for the year ended 31 December 2021, which include management fee , trust fee, etc. It does not represent tracking error.

<sup>&</sup>lt;sup>4</sup> The latest NAV per Unit is available on the Manager's website at https://www.chinaamc.com.hk/en/products/etf/ChinaAMC\_NASDAQ\_100\_ETF/fund-details.html

<sup>&</sup>lt;sup>5</sup> Calculated since Feburary 12, 2016, the first offical NAV date of the fund.

<sup>6</sup> Weighted average of the sum of the trailing 12-month gross dividends for each equity holding divided by the total market value of the equity holdings.

<sup>&</sup>lt;sup>7</sup> There is no guarantee of regular distribution payments, or the amount being distributed. There is no current intention to make distribution out of capital or effectively out of capital. Distributions on all Units (whether traded in HKD or USD counter) will be in HKD only. Unlitholders may have to bear the fees and charges associated with the conversion of such distributions from HKD to USD or any other currency. <sup>8</sup>Source: © 2022 Morningstar. All Rights Reserved. Data as of 30 Dec 2022.

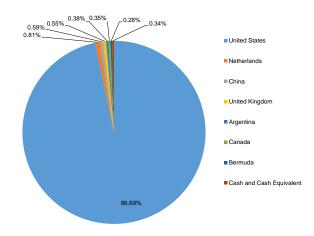
Source: China Asset Management (Hong Kong) Limited and Bloomberg unless specified otherwise.

# ChinaAMC NASDAQ 100 ETF (Stock Code: 3086/9086)

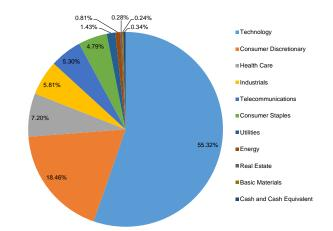
#### **Fund Factsheet**



## **▲** Geographic Allocation



#### **▲ Sector Allocation**



#### ▲ Top 10 Holdings

Security Name	Weight
MICROSOFT CORP	12.54%
APPLE INC	11.71%
AMAZON.COM INC	6.06%
ALPHABET INC-CL C	3.83%
ALPHABET INC-CL A	3.81%
NVIDIA CORP	3.31%
TESLA INC	2.76%
META PLATFORMS INC-CLASS A	2.49%
PEPSICO INC	2.29%
BROADCOM INC	2.09%

#### ▲ Participating Dealers

ABN AMRO Clearing Hong Kong Limited
BNP Paribas Securities Services
China Merchants Securities (HK) Co., Limited
Goldman Sachs (Asia) Securities Limited
Haitong International Securities Company Limited
Korea Investment & Securities Asia Limited
Mirae Asset Securities (HK) Limited
Phillip Securities (Hong Kong) Limited
The Hongkong and Shanghai Banking Corporation Limited

#### ▲ Market Makers

#### HKD Counter

Flow Traders Hong Kong Limited HSBC Securities Brokers (Asia) Limited

#### USD Counter

Flow Traders Hong Kong Limited

Note:Please refer to the Hong Kong Exchange and Clearing Limited website at www.hkex.com.hk for the latest lists of Market Makers.

### About China Asset Management Co., Ltd.

China Asset Management Co., Ltd. ("ChinaAMC"), the parent company of China Asset Management (Hong Kong) Limited, is a leading passive fund manager in mainland China. It launched one of the first enhanced index funds in mainland China in 1999 and the country's first ETF in 2004. ChinaAMC also manages a number of equity and bond index funds in mainland China

## Customer Hotline: (852) 3406 8686

Website: www.chinaamc.com.hk

Email: hkfund\_services@chinaamc.com

Risk Warning

Investment involves risks. The price of the Fund's units may go up as well as down. Past performance is not indicative of future performance, future return is not guaranteed and a loss of your original capital may occur. This material does not constitute an offer or solicitation of any transaction in any securities or collective investment schemes, nor does it constitute any investment advice. This document is provided for information purposes only and shall not be relied upon for making any investment decision. Certain information or data in this document has been obtained from unaffiliated third parties; we have reasonable belief that such information or data is accurate, complete and up to the date as indicated; China Asset Management (Hong Kong) Limited accepts responsibility for accurately reproducing such data and information but makes no warranty or representation as to the completeness and accuracy of data and information sourced from such unaffiliated third parties. You should read the Fund's offering documents for further details, including risk factors. If necessary, you should seek independent professional advice. This material has been prepared and issued by China Asset Management (Hong Kong) Limited. This material has not been reviewed by the Securities and Futures Commission.

Nasdaq®, is a registered trademark of the Nasdaq, Inc. (referred to below as "Corporations" jointly with its affiliates) and is licensed for use by China Asset Management (Hong Kong) Limited ("ChinaAMC (HK)"). The Corporations bear no liability for the legality or suitability of ChinaAMC (HK)'s funds. ChinaAMC (HK)'s funds are not issued, subscribed, sold or promoted by the Corporations. The Corporations make no warranties and bears no liability with respect to ChinaAMC (HK)'s funds. For full version of index disclaimer, please refer to the respective fund prospectuses.